ENTRANCE FLOORING - STAINLESS STEEL

GridLine® 2 with Inserts



A GridLine® Entrance Grid System is a high-end, heavy-duty grid system that is most effective at removing debris and providing a permanent and integrated solution to tracked-in dirt and water. Protects interior flooring and carpets from the damaging effects of tracked-in moisture by trapping incoming dirt and debris from pedestrian shoes.

Features

- · Wider rails for a bold appearance
- · High-end, high-tech appearance
- Heavy duty & extremely durable
- Exceptional traction & scraping action
- · Contains a significant amount of recycled material
- For new construction or existing recesses

Benefits

- Removes dirt & debris from shoes
- Exhibits long life cycle
- · Coordinates with other stainless-steel finishes
- Easy maintenance

Applications

- Vestibules
- Interior & exterior entries

Building Segments

- Education
- Civic & Culture
- Corporate & Commercial
- Healthcare
- Hospitality
- Mixed Use
- Retail
- Sports & Convention Centers
- Transportation



ENTRANCE FLOORING - STAINLESS STEEL

GridLine® 2 with Inserts

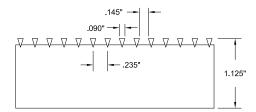
Product Details

- Product Depths:
 - -5/8" (15.9mm)
 - -1 1/8" (28.6mm)
- · Alloy Options:
 - **T**ype 304
 - **-**Type 316
- · Low Carbon Options:
 - ⁻Type 304L
 - ⁻Type 316L
- · Wire:
 - -Width .140" (3.6mm)
 - ⁻ Spacing .187" (4.7mm)
- Insert width: 1 1/4" (31.8mm)
- Insert spacing: 4" (101.6mm) & 2 1/2" (63.5mm) on center

Certifications

- ASTM D-2047-96 SCOF: 0.70 Wet
- · Rolling load capacity: 500 lbs per wheel
- LEED EQ credit 5

Connection Details



Lockdown Options



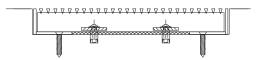


Welded tab

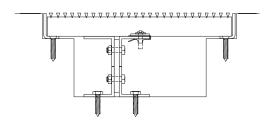
Surface located

Mounting Options

- No Frame
- · Level base frame w/optional drain pan



• Deep pit frame w/optional drain pan



Insert Options



Finish Options

- · Satin #4
- Powder coat
- Custom

See all lockdown, mounting, and finish options online at c-sgroup.com.

Warranty

• Five-Year Product Warranty